











Giddy Up!















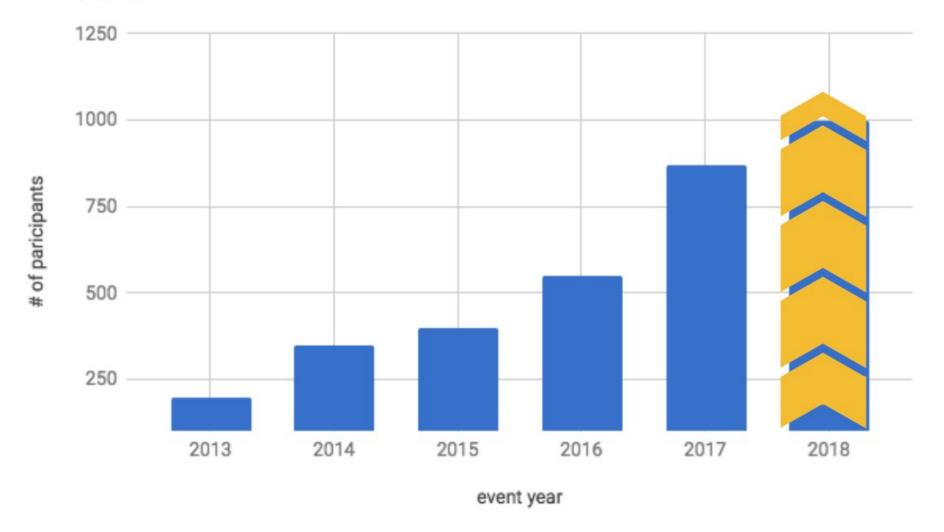






RUSCH

RPI Growth





PARTICIPANT DATA

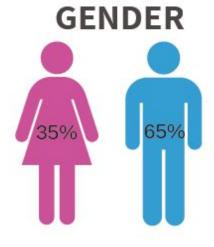
1100 RIDERS



55% BIG POTATO 33% SMALL FRY

10% TATER TOT

10% QUEEN'S STAGE RACE





73%
Hold a
Bachelor's
degree or higher

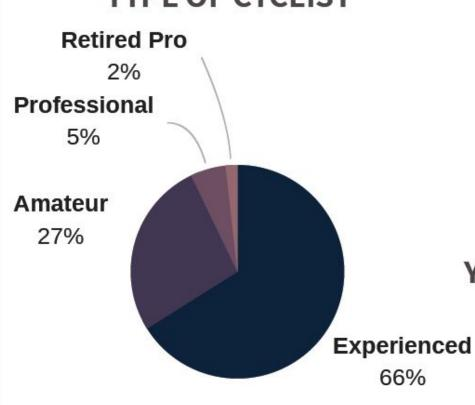


85% Own a Home





TYPE OF CYCLIST

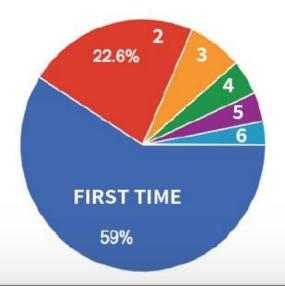


AVERAGE AGE

35-50

YEARS OF PARTICIPATION







TRAVEL & COMMUNITY IMPACT







REPRESENTATION FROM 39 STATES, CANADA AND ENGLAND

87% TRAVELED FOR THE EVENT

30% SAID IT WAS THEIR FIRST TIME IN WOOD RIVER VALLEY



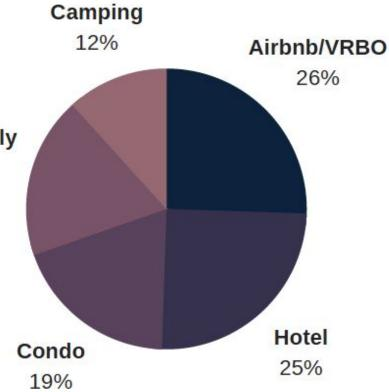




WHERE DID YOU STAY?



3.5 AVERAGE # OF NIGHTS
STAYED IN TOWN





BO ESTIMATED HOTEL, CONDO, OR HOUSE RENTALS







