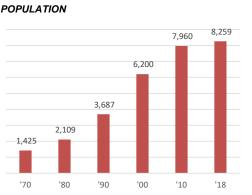


CITY OF HAILEY

Economic Profile

CITY DEMOGRAPHICS

2019 N OF HAILEL

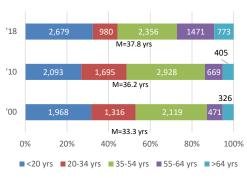


SUN VALLEY

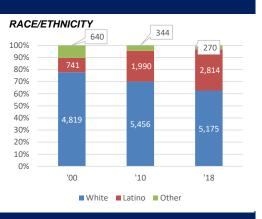
DEVELOPMENT

AGE

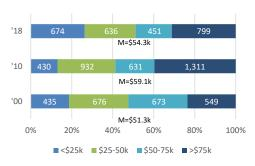
ECONOMI



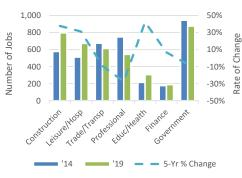
CITY INCOME AND EMPLOYMENT



HOUSEHOLD INCOME DISTRIBUTION*

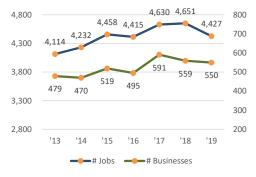


JOBS BY INDUSTRY SECTOR



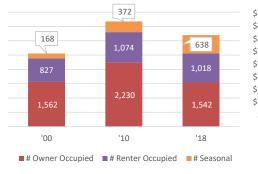
CITY HOUSING STOCK

NUMBER OF JOBS & BUSINESSES



*Not adjusted for inflation

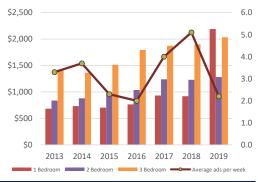
HOUSING STOCK UTILIZATION



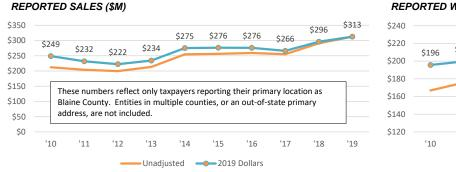
SINGLE FAMILY/CONDO SALES (\$000)



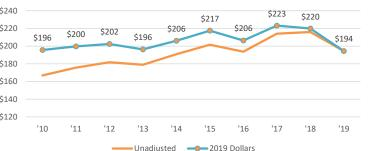
RENTAL HOUSING AVAILABILITY



CITY BUSINESS ACTIVITY



REPORTED WAGES (\$M)



2019 Economic Profile

2019 Economic Profile

350

300

250

200

150

100

50 0





CITY COMMERCIAL ACTIVITY



COMMERCIAL BUILDING PERMITS (000s & #)

RESIDENTIAL BUILDING PERMITS (\$000)

268

03

Single Family

\$30,000

\$25,000

\$20,000

\$15,000

\$10,000

\$5,000

\$-

272

'01

300

'05

189

'07

Multi-Family

156

'09

132

'15

'17

-----# Permits

'19

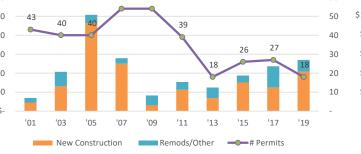
115

'13

Remods/Other

95

'11



COMMERCIAL SALES TRANSACTIONS (\$000 & #)



TOURISM MEASURES

AVAILABLE SEATS & ENPLANEMENTS 140 120 100 In Thousands 80 60 40 20 0 '19 '10 '11 '12 '13 '14 '15 '16 '17 '18

Seats Available Enplanements

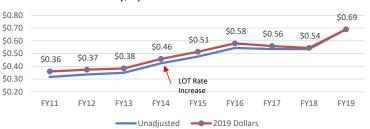
ROOM NIGHTS SOLD AND OCCUPANCY RATE



CITY GOVERNMENT ACTIVITY

					01116	OVE
CITY OF HAILEY	FY 2019		FY 2018		% Change	
Revenue Expenditures (\$m)	\$	8.14	\$	8.14	0%	
Capital Expenditures (\$m)	\$	1.58	\$	1.43	58%	
Employees (# FTE)						
Property Taxes (\$ per mil)						
Total Assessed Value (\$m)	\$	1,262	\$	1,249	1%	

LOCAL OPTION TAXES (\$m)



				OTHER STATISTIC	CS				
RELATIVE COMPARISIONS:	Blaine	Idaho	U.S.	OTHER HAILEY DATA:	2019	2018	2017	2016	2015
Unemployment Rate (%)	2.6%	2.9%	3.6%	Crime (/100k)	1.7%	1.7%	1.8%	2.3%	2.3%
School Spending (\$000/pupil)				Officiers/1k	1.8	1.7			
Graduation Rates (%)				Top 5 Employers:	1. Blaine Count	y School District			
Bachelors Degree or Higher (%)	40%	27%	31%		2. Power Engin	eers			
Population Density (per mile ²)	8	22	93		3. Blaine Co. G	overnment			
Travel time to work (minutes)	19	21	26		4. Albertson's'				
Home Electrical Rates (\$/kWh)	\$0.09	\$0.09	\$0.12		5. Atkinson's M	arket			
Serious Crime ('18; per 100k)	2.0%	5.0%	N/A						
Per Capita Income ('18; \$000)	\$102.55	\$41.83	\$51.64						