Relocations – Facts, Myths & the Flows

 $d^{\circ} = 1 LaOJ$

May 12, 2021

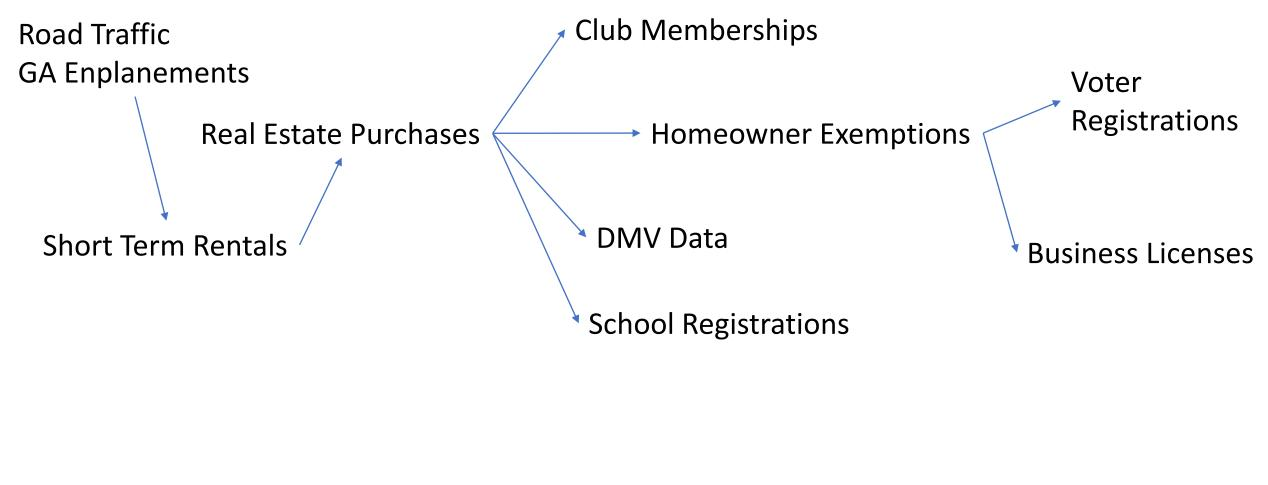


Arcsin(2)

Xn+1 =

tann

Relocations Agenda



New Visitors

Repeat Visitors

Resident 2HO

Permemant HO

"The Evacuee Cycle" or "Building a Zoom Town"

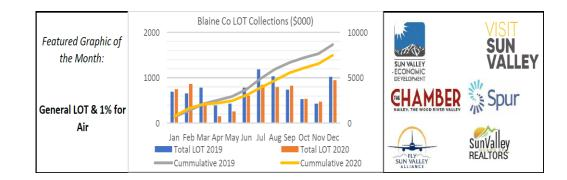


Economic Dashboard


https://sunvalleyeconomy.com/covid-19-resources/

Blaine County, ID COVID Recovery Dashboard

			Feb-21 🏼 🏭
RECOVERY		Summary Traffic Lights	
Key Category	Risk Status	Trend	Comments
Business	Moderate	+	Risks finally stabilizing
Labor	Low	+	Rate & claims significantly imporved
Real Estate & Housing	Low		Pace of increases slowing in sales & prices; continuing extreme inventory ga
Lodging & Accomidtn.	Moderate	+	Stronger then expected holiday occupancies
Transport	Moderate	+	Enplanement recovery continues;
Infrastructure	Very Low	+	Vaccine delivery remains 1st in state by county
Community Services	Hi	-	Increasing pressure on social & educational services
Wellness	Hi		Eviction moratorium extended
Blaine Co Metrics (M	OM=Prior Yr Mon	th vs Currei	nt Yr Month, YOY=Prior YTD vs Current YTD; YTD=Jan to current



Transportation



Commercial Air

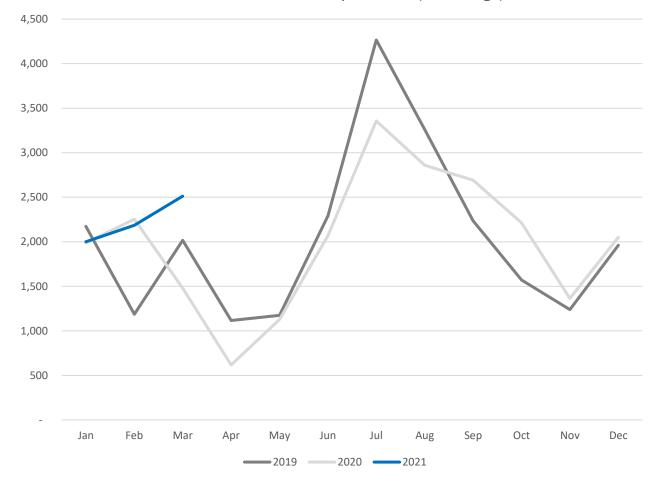
Enplanements down 68% (April – December)

2021 at 90% of 2019 (January – March)

General Aviation

Only off 2% (2020 vs. 2019) Trend is more GA since August





SUN General Aviation Operations (# landings)

ITD Traffic Counts




NORTH OF KETCHUM

ITD Traffic Counts



NORTH OF HAILEY





30%


Total counts April – March pre and post Covid

Real Estate

Occupancy Rate



Number of Listings

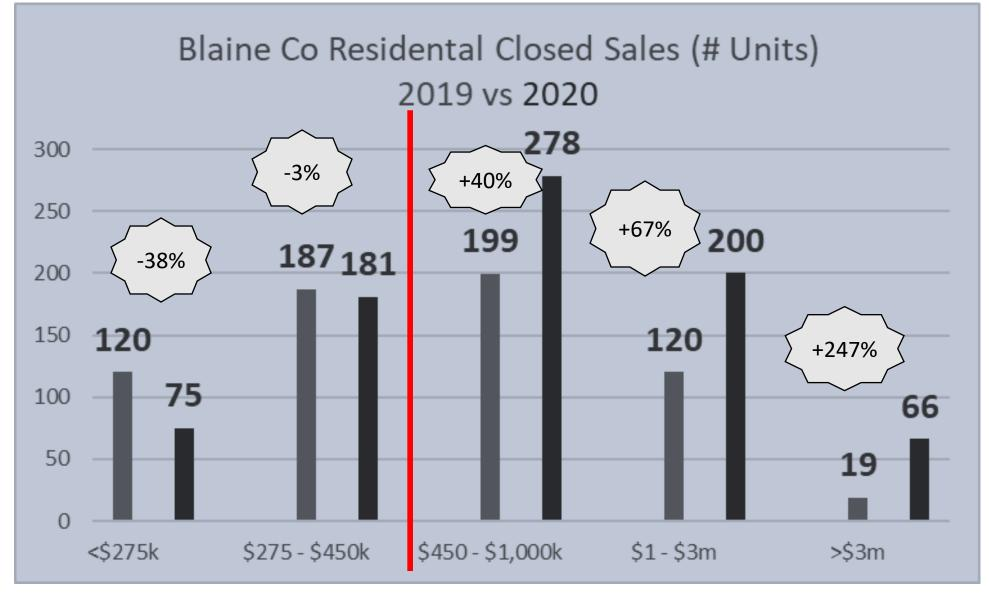


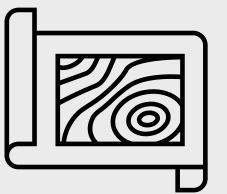


37%

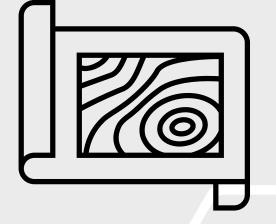


Real Estate Purchases





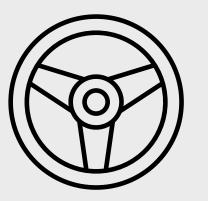
More than double transactions from 2019 to 2020 (121 to 257)



Vacant Land Sales

Total dollar volume of land sales more than quadrupled (~\$30M+ to ~\$125M+)

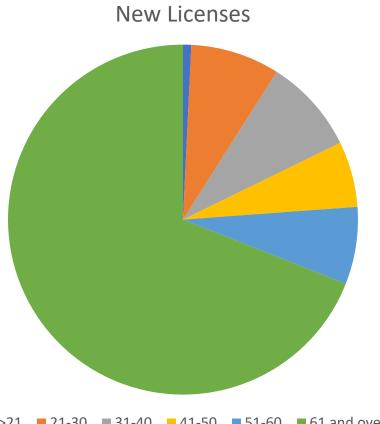
DMV Data



923 New licenses in Blaine County since pandemic started

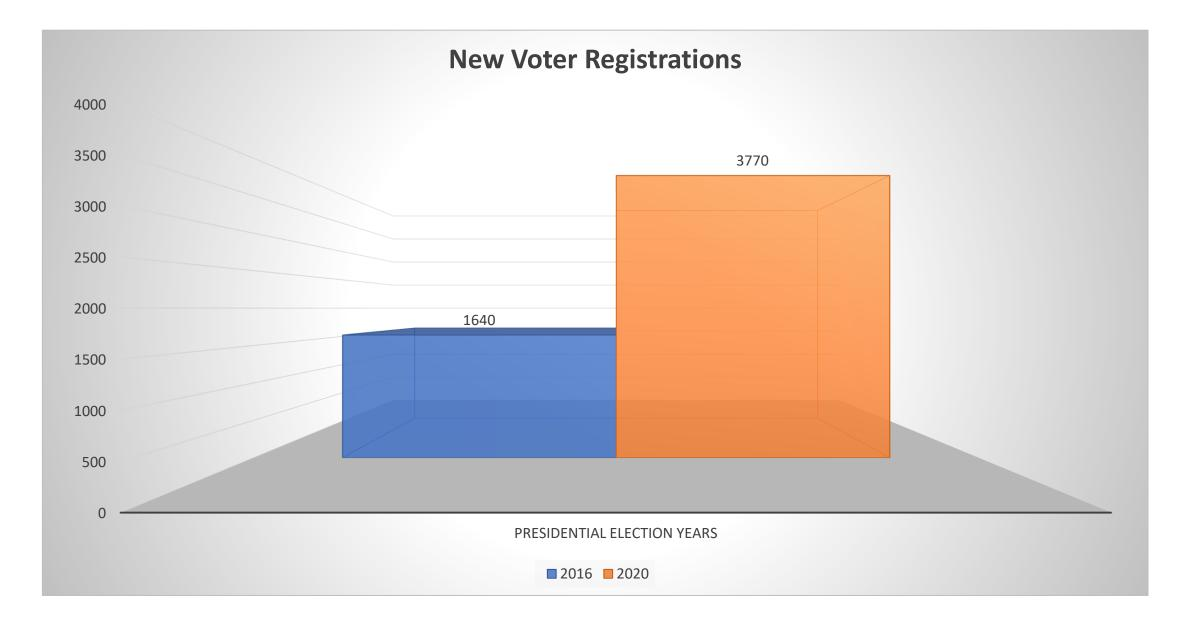
Driver's Licenses

Vast majority – 69% - are 61 years and older




■>21 ■ 21-30 ■ 31-40 ■ 41-50 ■ 51-60 ■ 61 and over

Voter Registrations



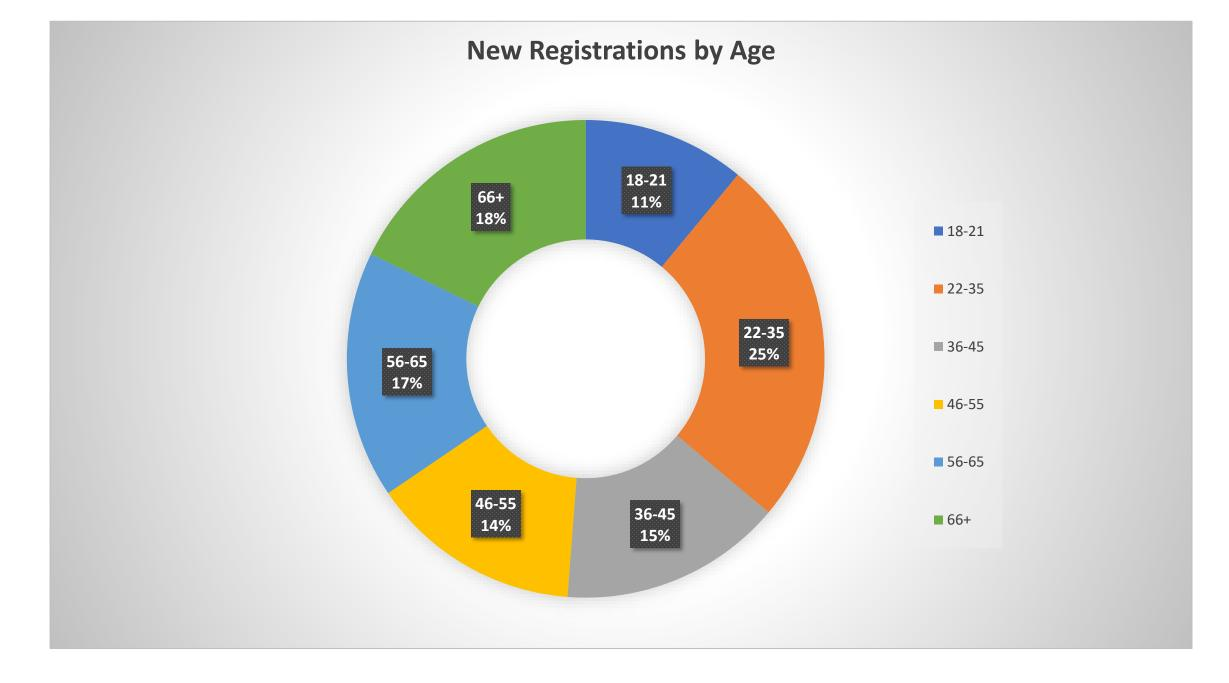
New Voter Registrations



Presidential Election Years					
<u>2020</u>	<u>2016</u>				
3,770	1,640				

2,130 over baseline





New Voter Registration by Age

- 18-21 years • 11%
- 22-35 years
 25%



- 36-45 years
 - 15%

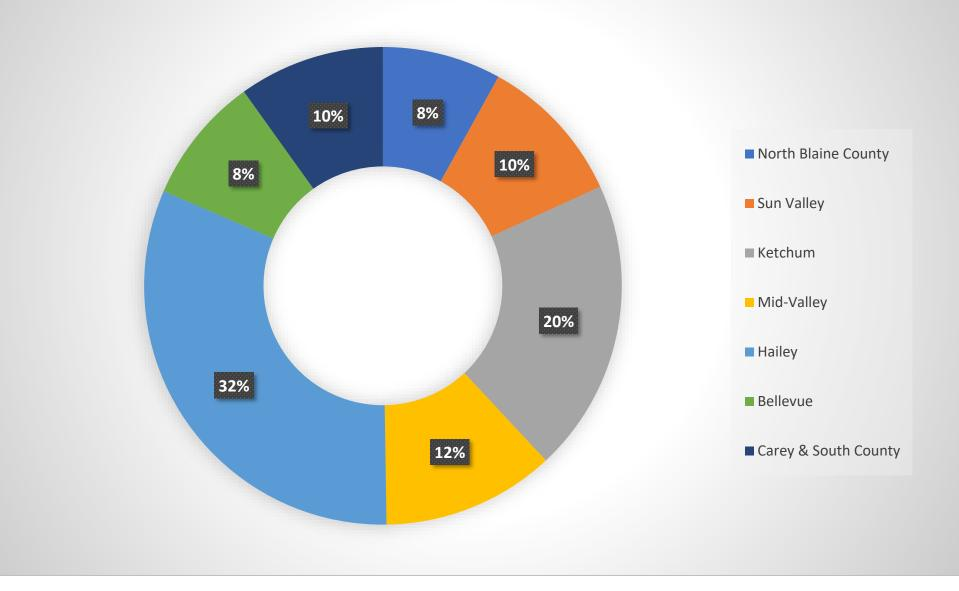


46-55 years
14%



- 56-65 years
 - 17%
- 65+ years
 - 18%

New Registrations by Location

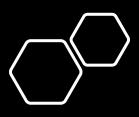





New Voters by Location

	<u>% of New</u>	<u>% of Total</u>
• Hailey	32%	21%
• Ketchum	20%	32%
Mid-Valley	12%	26%
Sun Valley	10%	31%
Carey & South County	10%	18%
North Blaine County	8%	19%
• Bellevue	8%	20%

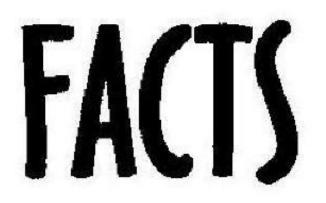
Conclusions



- 3,370 people have registered to vote since April 2020
 - Evenly distributed across age groups
 - Most are registered in Hailey or Ketchum
- Enplanements are recovering
- There are fewer STR listings
- Real Estate levels (# of transactions and \$ Volume) are at unprecedented levels
- Blaine County issued 923 new driving licenses since April 2020
 - 69% are 61 years or older



THE



What does it mean for the Economy?

- More residents to support business
- Helped keep the restaurants and retail in business during a national recession
- Trimmed our peak times and filled in the troughs of slack
- LOT revenue that supports municipal services performed above expectations (reduced tax burden)
- Lines are blurred even more between the "resident economy" and the "visitor economy"

Incomplete Profile

- Reconcile conflicting data
- Determine what is "noise" and what is meaningful
- What are the long-term intentions of the new resident?
- Will new residents seek local jobs eventually?
- Working on mobility data, resident surveys and more



Stay Tuned!

Just the first layer of the onion