

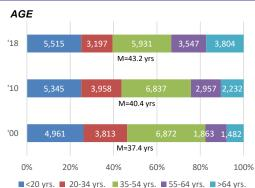
BLAINE COUNTY, ID

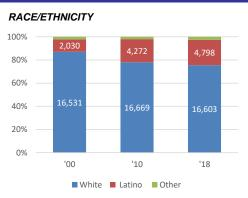
Economic Profile



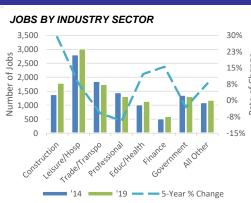
COUNTY DEMOGRAPHICS



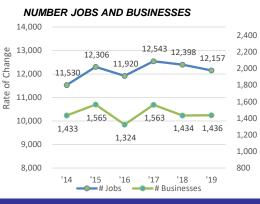




HOUSEHOLD INCOME DISTRIBUTION 3,010 M=\$52.0k 3 678 110 M=\$61.9k 1 102 M=\$58.8k 100% 0% 20% 40% 60% 80% ■<\$25k ■ \$25-50k ■ \$50-75k ■ >\$75k

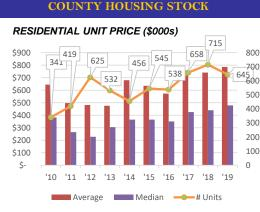


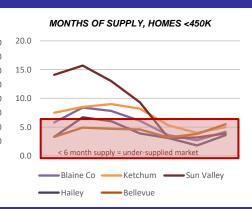
COUNTY EMPLOYMENT & INCOME



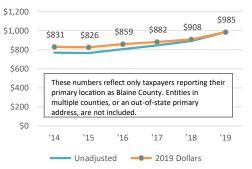
HOUSING STOCK UTILIZATION (# units) 2.481 5,506 5 357 '70 '80 '90 '00 '10 '18

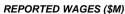
■# Owner Occupied ■# Renter Occupied ■# Season/Vac

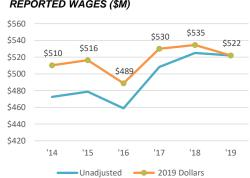




REPORTED SALES (\$M)

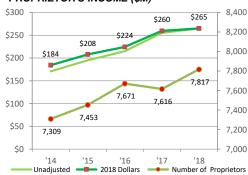






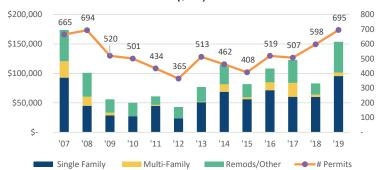
COUNTY BUSINESS ACTIVITY

PROPRIETOR'S INCOME (\$M)



COUNTY RESIDENTIAL ACTIVITY

RESIDENTIAL BUILDING PERMITS (\$000)



RESIDENTIAL SALES TRANSACTIONS (\$000)



COUNTY COMMERCIAL ACTIVITY

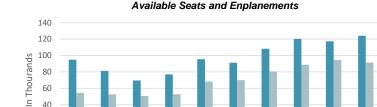
COMMERCIAL BUILDING PERMITS (\$000)



COMMERCIAL SALES TRANSACTIONS (\$000)



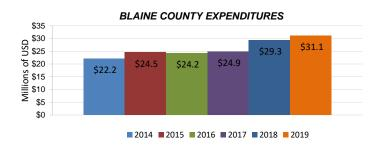
TOURISM MEASURES

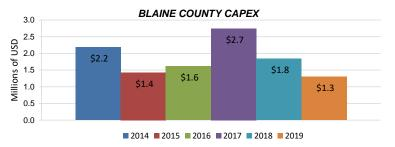


ROOM NIGHTS SOLD AND OCCUPANCY RATE



COUNTY GOVERNMENT EXPENDITURES





				OTHER STATISTICS					
RELATIVE COMPARISIONS:	Blaine	Idaho	U.S.	OTHER COUNTY DATA:	2019	2018	2017	2016	2015
				Unemployment	2.6%	2.8%	2.5%	3.2%	3.5%
School Spending (\$000/pupil)	\$16.30	\$7.40	\$12.20	Crime/100k	2.1%	2.0%	1.9%	2.1%	2.3%
Graduation Rates (%)	86%	81%	85%	County Employees:			167	165	169
Bachelors Degree or Higher (%)	40%	27%	31%	Large Employers:	1 Sun Valley Co.				
Population Density (per mile ²)	8	22	93		2 Blaine County School District				
Travel time to work (minutes)	19	21	26		3 St. Lukes Wood River				
Home Electrical Rates (\$/kWh)	\$0.09	\$0.09	\$0.12		4	Atkinsons			
Serious Crime ('19; per 100k)	2.0%	4.6%	N/A		5	Power Enginee	ers		
Per Capita Income ('18 \$000)	\$102.55		\$51.64			· ·			

40

20

0

'10

'11

'12

'13

■ Seats Available

'14

'15

■ Enplanements

'16

'17

'18

'19